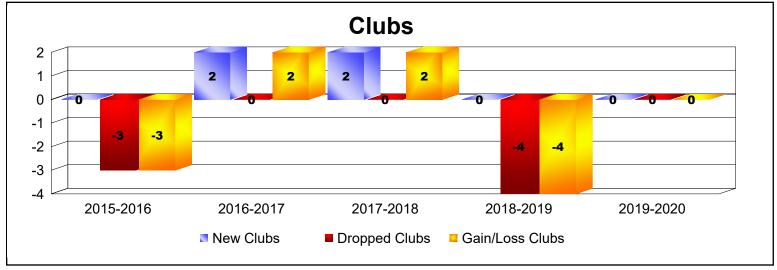
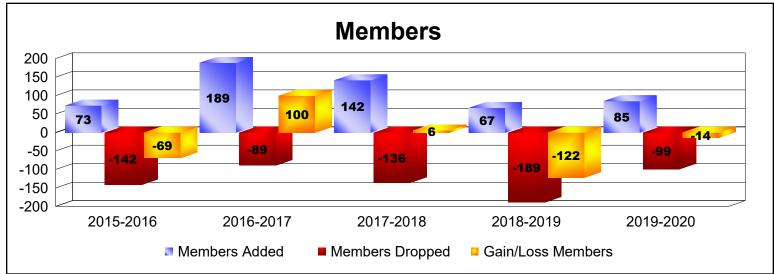
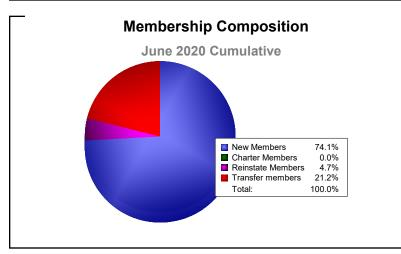
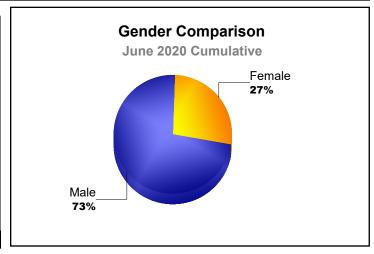
District 14 N As of June 2020 Cumulative

Year	New Clubs	Dropped Clubs	Gain/ Loss Clubs	New Members	Charter Members	Reinstate Members	Transfer Members	Total Member Added	Total Members Dropped	Gain/ Loss Members
2015-2016	0	-3	-3	70	0	2	1	73	-142	-69
2016-2017	2	0	2	111	77	0	1	189	-89	100
2017-2018	2	0	2	89	42	4	7	142	-136	6
2018-2019	0	-4	-4	56	0	3	8	67	-189	-122
2019-2020	0	0	0	63	0	4	18	85	-99	-14
Average	1	-1	-1	78	24	3	7	111	-131	-20









MBR0065 Page 1 of 1 7/7/2020 3:49:03AM